# PRABHU DAYAL PUBLIC SCHOOL SHALIMAR BAGH SUMMER HOLIDAY HOMEWORK 2023-24 PRE SCHOOL

Children are amazing...cherish them They are believable...

trustthem

They are childlike...let them

They are energetic...nourish them

Here now, be with them...

Innocent, delight in them... Magical, fly with them...

Let's indulge our children in some fun-loving and learningactivities meant for children in vacation which are specially designed to reinforce essential skills learnt at school and to help the students establish regular habits. It's an opportunity for parents to be part of their learning process.

Dear Parents

As summer vacations begin, it is time for our students to enjoy and nurture their bond with family, friends and relatives. Children are born with creativity and the innate curiosity to learn about the things around them. It is vital to help them keep this spark alive and to make learning fun. So, here we have some meaningful and creative activities to occupy the little ones in their free time. We have also incorporated a few worksheets for the revision of the concepts taughtin the class.

We wish you and your family, healthy and safe Summer Holidays.

Happy learning during the holidays...!
Love & Blessings,

SR PANDA PRINCIPAL MS CHINKI GAUTAM OBEROI NURSERY INCHARGE

#### Dear Students

As the Summer Holidays begin, make sure that you spend time with your family members, complete your Holidays Homework, watch concept videos and make a note of all the points mentioned below.

Do not throw litter here and there. Use dustbins all the time.

Learn not to waste water, it's an important resource.

Do not use air-conditioners for a long time, they increase global warming.

Do not pluck flowers.

I wish you all happy and safe Summer Holidays.

Warm Regards

Class Teacher

### LISTEN, WATCH AND LEARN

### READING IS FUN

Read bed time stories with vivid illustrations to your child. This will help inimproving their vocabulary and imagination. For example:

- Peppa Pig Series
- Bruno Series
- The very hungry caterpillar
- No David
- What the Ladybird Heard
- The Magic Paintbrush
- Giraffes Can't Dance

#### CONVERSING IN SIMPLE ENGLISH

Encourage your child to talk in english at home, using simple sentences. We teachers are trying o teach the children to use simple sentences like:

- · May I come in ma'am?
- May I quench my thirst?
- May I have my lunch/fruit?
- I am not feeling well.
- Give me a pencil, please./ May I borrow a pencil.
- Please help me.
- May I go to the washroom? Etc.......

Similarly, children can be encouraged to use simple words and sentences at home too, like:

- Mumma, please give me something to eat.
- Can I have a glass of water please?
- I am feeling sleepy.
- I am hungry/famished.
- May I watch T.V?
- My stomach is aching etc......

If we teachers and parents together make a sincere effort, we can help our children learn to understand and speak English well.









### MOVIE TIME

### "Togetherness is happiness."

Just click on the links given below and make your child watch these suggestive movies. Help your child to make a stick puppet of his/her favourite character.



\* SHREK 2

https://www.youtube.com/watch ?v=eHK3A9ANE3Q&t=23s

\*CHARLOTTE'S WEB

https://www.youtube.com/watch ?v=CqI67J-bVR8&t=5s

\*TERRA WILLY UNEXPLORED PLANET

https://www.youtube.com/watch ?v=TSmva549Hq8 \*TROLLS

https://www.youtube.com/watch ?v=yIHaS39-aVA&t=1s

\* RABBIT SCHOOL

https://www.youtube.com/watch ?v=CAuK6PL616w

### LIFE SKILLS

• Life skills refer to the skills which help the child to become confident and independent in life. Encourage your ward to do the following activities:-



**Button your shirt** 



Learn to fold clothes



Arrange your books neatly



Chew with your mouth closed



Learn to make your bed



Dress yourself



Learn to set the table



Make your own meal



Tie your shoelaces

### MOTOR SKILLS

Motor skills are actions that involve the movement of muscles in our body. It is vital to work on the motor skills of our children at this age. Encourage your ward to do the following activities:-



Make a paper clip chain



Dribble your ball



Tell a story using puppets



Play with Lego

### > Motor Skill Activities

- Crumble a newspaper and paste the balls on a sheet.
- Take old pictures and do tearing and pasting activity.
- Make different shapes with clay and paste them on a sheet.
- Do thread and bead or pasta activity.









### CIRCLE TIME

CIRCLE TIME- Spend some quality time with your family every night. Discuss about one good deed that you did that day and one that was not so good. Further, you may discuss about some other topics such as - my favorites toy, my favourite food, my favourite festival, my favorites place, my favourite person, my favourite movie/book character etc.

### RHYME TIME





 Encourage your ward to listen, sing and enjoy rhymes with actions. Suggestive linksare given below:

https://www.youtube.com/watch?v=wOpdWX2qBUq

https://www.youtube.com/watch?v=p0XaWgjCHxg

https://www.youtube.com/watch?v=zd8Rkg2hTO8

### FUN WITH GAMES

Make your child play the following suggestive indoor activities at home with all the family members to make the Summer Vacations fruitful and enjoyable.



Marble Run



Tape Maze



Hopscotch



Scavenger Hunt




Sand Pit



Building of Blocks



Ludo



Snake and Ladder

### FUN WITH COLOURS

- Draw different shapes on different drawing sheets and do the suggestive printing in them. Click below for your reference.
  - Onion printing in a circle.
  - Sponge printing in a square.
  - Leaf printing in a rectangle.
  - Lady finger printing in a diamond.
  - Crumpled paper printing in a triangle.



### FRUIT FUN

• It is important to hydrate your body. Collect juicy fruits like Watermelon, Orange, Lemon, Apple, Pineapple, Pomegranate etc. to organize a Healthy Drink Party with your family members.

Click for the reference link - Fruit Punch



#### MY GOOD HABITS AND MANNERS

- Encourage your ward to develop the following habits and manners:
  - Cover your nose/ mouth while sneezing or coughing.
  - Avoid licking your fingers.
  - Avoid sharing your towel, handkerchief, bathing soap, brush and comb withother people.
  - Trim nails every sunday and hair every 4-5 weeks.
  - Avoid touching your eyes, nose, mouth and ears with dirty hands.
  - Wash hands frequently.

### ACTIVITY 1:- Healthy Habits Collage

Kindly help your child to make a digital collage of the photographs taken while he/she indulged in healthy habits. Send the print out to school after vacations.

#### VALUE EDUCATION

<u>Good Habits:</u> Guide your child to become a caring human being by helping him/herto develop the following habits:

Give respect to your elders and love to younger ones.

Wish and welcome guests.

Spend time with grandparents.

Keep the house clean.

Keep your things back in place

Help your mother in laying and cleaning the dining table before and after a meal.

Arrange your toy shelf independently.

Make your own bed.

Water all the plants.

Be kind and compassionate towards animals.

Use the 4 magical words [Excuse me, Sorry, Thank You, Please]


#### ALL ABOUT ME

### **ACTIVITY 2 : Myself activity**

At this age kids are very curious about themselves, solet's help them do an activity to make them learn moreabout themselves. Prepare an album which includes everything abouthim/her.

- I am.....(paste your picture)
- These are my hand prints ......(print your hands)
- My favourite colour is.....(scribble using the colour)
- I love to do .....(paste a picture)
- I know my phone number..... (write the number)
- My father and mother name
- Things you did in summer vacation.
- Paste and learn 5 picture of each(fruits, vegetables, flowers, wild animals, domestic animals, land transport, air transport, water transport)





### **ACTIVITY 3: Fun With Numbers and Alphabet**

#### Counting:

Give random things to your ward to count like lentils, books, toys, stones etc. If thechild goes wrong, ask him/her to start from the beginning.



#### • Number Game:

Make number flashcards. Ask your child to stack blocks, utensils or carrom coins according to the number given on the flashcard. Click photographs while playing thegame.

Letter recognition: Musical Alphabet Activity

Have a great time playing MUSICAL ALPHABET (similar to Musical Chairs).

- Write the letters on different chits
- Paste one on the back side of each chair
- Turn on the music
- Dance and move around the chairs
- When the music stops, tell your child to sit on a chair and ask your child to look bening that chair and identify the letter pasted on it. Ask the child to tell the sound it makes and share at least one word that begins with that sound.
- Now remove this chair and continue the game until all the letters (Aa-Zz) and sounds have been revised.

Note- Revise all the concepts done in English, Math and EVS with your child.



#### FUN TIME

### YOUNG CHEF

JOB

FOR ME

### FRUIT CREAM DESSERT

Ingredients: Vanilla ice cream. Favorite fruit, Choco chip,

Add your choice of fruits to the melted vanilla ice cream. Pour the mixture into a bowl and garnish it with dry fruits or Choco chips.
Let's create memories for life by

## clicking pictures at every step WORLD

**ENVIRONMENT** 

World Environment Day

### **DAY**On the occasion of

i.e. on 5\*June

Material

required: -Pot, Soil,

Seeds, Water

First put the soil in
the pot. Next pat the
soil and a hole

Then put the seeds in
the hole and cover it
with soil

At last pour water on
i+

Note:- Remember to share your fun moments with us, click your pictures as a LITTLE ARTIST.

### Mango Shake

#### Ingredients:

Chopped mangoes, milk, sugar, ice cubes and dry fruits
Take chopped mangoes, add sugar and milk in a blender.
Blend it well, pour it in glasses and garnish with dry fruits.
Serve to the family members



### Watermelon juice

Ingredients: wat ermelon, honey, salt, lemon juice Take chopped watermelon cubes in the blender add honey, ice cubes and lemon juice. Blend it, strain and collect the juice in a vessel. Enjoy watermelon

juice with family

#### Father's day

There's an eternal bond that a child shares with his father. The way kids express their gratitude, love and affection towards their father is an important gesture. They feel this almost every day and by celebrating Father's Day they can convey these feelings in the purest form and expression. To help the little ones express their love on Father's Day we have shared a link of a card. They can make the card and give it to their father on Father's Day. Follow the instructions and make the card for your father. Here is the link given below: -

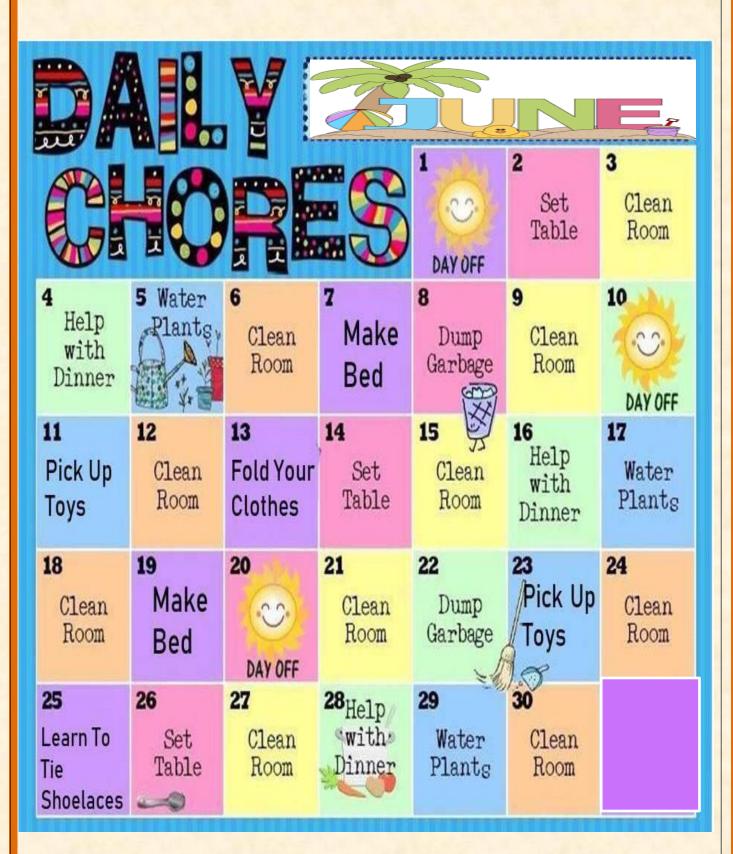
https://youtu.be/02ue3Waw190

#### International yoga day

Celebrated on June 21, International Yoga
Day celebrates the physical and spiritual
prowess that yoga has brought to the world
stage. While it is an important source of
exercise and healthy activity millions join in
and practice on a daily basis. Kindly make your
ward to do some yoga poses and don't forget
to click the pictures and share with us.

### Values We Nurture!

Getting kids to complete tasks of everyday living is important to their development. Helping your child to identify Their part of their daily routine is one step toward practicing independence and responsibility.



### Phonic English words sound in Hindi

A - ऐ - APPLE N - न - Nest

B - ब - Bat O - ओ - Owl

C - क - Cat P - प - Parrot

D - ड - Dog 📿 - क्व - Queen

E - ए - Egg R - र - Rat

F - फ - Fan S - स - Sun

G - ग - Goat T - ट - Tent

H - ह - Hen U - अ - Umbrella

- इ - Ice, Ink V - व - Van

J - ज - Jug W - वाँ - Web

K - क - Kangroo X - क्स - Box

\_ - ल - Lion Y - य - Yak

M - म - Mango Z - ज - Zoo

### **ENGLISH**

#### ORAL WORK

- Learn phonic sound(Aa to Zz)
- Do the regular reading from the picture book
- Show the videos and rhymes related to the letters Attaching the youtube channel.
   Story:-

https://www.youtube.com/@macmillaneducationindia2440/about

Rhymes:-

https://www.youtube.com/@LittleFoxKids

(kindly show videos stories related to all letter)

#### WRITTEN WORK

- Do the regular practice of all the letters in separate notebook at least 5 times and send it after the vacations.
- Do practice of writing your name
- Do the practice of different activities related to concepts like- matching, look and draw , look and write, look and circle etc.
- Do the tracing of letter (Aa to Zz).

# SCAN THIS QR CODE AND DO THE REGULAR PRACTICE OF THE SHEETS.

### MATH'S

#### ORAL WORK

Do regular practice of rote counting (1 to 30)

#### WRITTEN WORK

- Write each numbers in separate notebook at least 5 times
- Do different activities related to numbers like- count and write count and draw count and match count and circle.
- Revise the pre number concepts Regularly
- Trace the number 1 to 10.

### **EVS**

- Revise the unit me and my world from EVS book thoroughly.
- Learn day of the week and months of an year.
- Do EVS pages: -28,29,32,33,34,35,44,45,46.

### HINDI

- Do the reading from picture book regular
- Do the pattern pages from hindi book pg no-4,5,13,21,61,77


### ART CRAFT

**CLAY MOULDING**- Letters Numbers, Butterfly, Sun, Elephant, Flower Diya,

Paper folding: - Hanky, Hut, Boat, Lotus, Cat, Dog, Fish, Tree Etc Do regular practice of free hand drawing of objects



### TRACE THE LETTERS A TO Z



# Trace 1 to 10

1					-
2	2	2	2	2	2
3	3	3	3	3	3
4	11	1.1	1.1	I.I.	1.1
5	5	5	5	5	5
6	6	6	6	6	6
7	7	7	7	7	7
8	8	8	8	8	8
9	9	9	9	9	9
10	10	10	10	10	10

### व्यंजन

<sub>यंजन</sub> और उनसे संबंधित वस्तुओं में रग भरें!

-1911 911 \ 3 1 \ 1 \ 1 =	गांजरा गर्धुं गांग	थजन जार उनस संवावत पर्तुजा म रंग मरः								
से टोपी	ें से ठेला	िं से डब्बा	सि से							
			<b>EFFROM</b>							
# #	ी से गमला	से कमल	<b>िं</b> से	से वक						
TREET.										
पि से	े से बस	े से भालू	से मछली							
पदांग										
NOTE: kindly make your wand to make flash cand wanion that are given in the table only that wanion flash cands										

NOTE:- kindly make your ward to make flash card vyanjan that are given in the table only that vyanjas flash cards has to be made)

Take a coloured pastel sheet.. Give the border with coloured tape .Paste 3-4 objects cutout related to vyanjans. Your flash card is ready. Laminate it

lote:- kindly make your ward to cut the objects by themself

### Guidelines for the Parents: -

- 🖩 1. Share stories /incidents of your childhood.
- 2. Reward your child's efforts even for the smallest one to boost his/her confidence. Engage them with puzzle games, building blocks and pattern making.
  - 3. Encourage kids to speak small sentences and words in the English language. Allow the child to read age appropriate story books.
- 4. Take at least two meals together with your child and explain them the importance of food and hard work of the

farmers

- 5. Cultivate healthy habits avoiding junk foods to the maximum extent. Never deny or ignore a child's feelings.
- 6. Refrain from using words that you would not want the child to repeat.
- 7. Ignore the irrelevant behavior.

### General Instructions: -

- 1. The summer vacation is from  $20^{th}$  may to  $30^{th}$  June.
- 2. The school will reopen on 3 july 2023
- 3. Send all clicked pictures in a pdf mentioning the name & class of the child along with the recorded audios /videos.
- 4. The hard copies of all the work / activities must be compiled and stored in the folder safely.
- 5. For any guidance / assistance you may contact the class teacher.

Note:- Maintain ever thing in separate file, note book and sent it after vacations.